
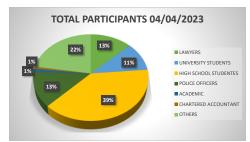
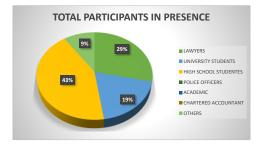

LESSON 17 - 04/04/2023

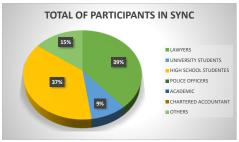




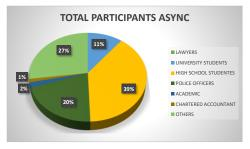
TOTAL	21
TOTAL PARTICIPANTS IN P	RESENCE
LAWYERS	6
UNIVERSITY STUDENTS	4
HIGH SCHOOL STUDENTES	9
POLICE OFFICERS	0
ACADEMIC	0
CHARTERED ACCOUNTANT	0
OTHERS	2





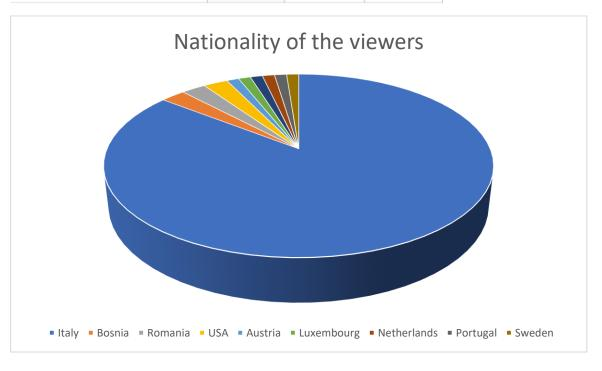


TOTAL	162
TOTAL PARTICIPANTS A	ASYNC
LAWYERS	C
UNIVERSITY STUDENTS	17
HIGH SCHOOL STUDENTES	63
POLICE OFFICERS	33
ACADEMIC	3
CHARTERED ACCOUNTANT	2
OTHERS	44



4 April – Website

P	Acquisizione		
Paese	Utenti ↓	Nuovi utenti	Sessioni
	83 % del totale: 100,00% (83)	55 % del totale: 100,00% (55)	92 % del totale: 100,00% (92)
1. Italy	71 (85,54%)	48 (87,27%)	80 (86,96%)
2. Na Bosnia & Herzegovina	2 (2,41%)	1 (1,82%)	2 (2,17%)
3. Romania	2 (2,41%)	1 (1,82%)	2 (2,17%)
4. United States	2 (2,41%)	1 (1,82%)	2 (2,17%)
5. Austria	(1,20%)	1 (1,82%)	1 (1,09%)
6. Luxembourg	1 (1,20%)	0 (0,00%)	1 (1,09%)
7. Monaco	1 (1,20%)	1 (1,82%)	1 (1,09%)
8. Netherlands	1 (1,20%)	1 (1,82%)	1 (1,09%)
9. Portugal	1 (1,20%)	0 (0,00%)	1 (1,09%)
10. Sweden	1 (1,20%)	1 (1,82%)	1 (1,09%)



4 April – Social Networks

INSTAGRAM		
Reach accounts	Interactions	Total followers
668 (+186%)	66 (+120%)	260 (+3,1%)

TWITTER		
Impressions	Profile visitors	Engagements
10	0	0

LINKEDIN	
Visualizations	Impressions
106	185

Reach

Facebook Page reach (i)

